FINANCIAL PERFORMANCE

[Company Name] **An Overview of Financial Performance**

YOUR LOGO HERE

AGENDA

- Highlights
- Income
- Revenue
- Balance Sheet
- Assets
- Stock Performance

A. Datum Corporation supplies products and services to people world-wide.

This presentation provides an overview of our financial performance.

Unless marked as Company Confidential, all information has been made public.

HIGHLIGHTS

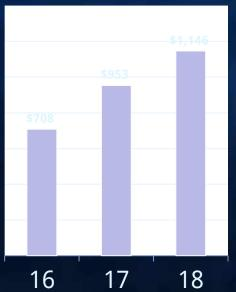
(in millions)	2015	2016
Net revenues		
Net income		
Earnings per share		
Return on net revenues		
Cash and short-term investments		
Total assets		
Shareholder equity		

INCOME

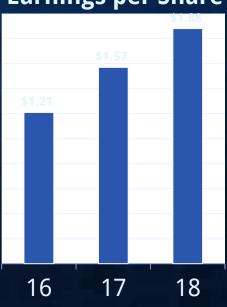




Net Income



Earnings per Share



REVENUE BY DIVISION

Division A; 16%

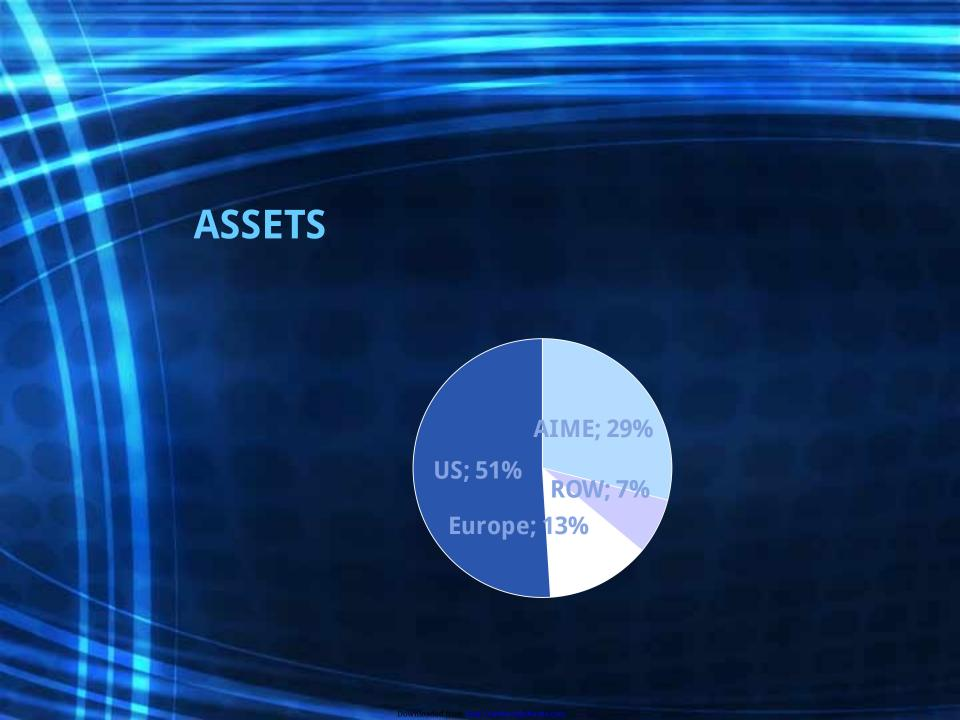
Division D; 23%

Division B; 24%

Division C; 37%

BALANCE SHEET

	2015	2016
Assets		
Cash and short-term investments		
—Accounts receivable		
—Inventories		
—Other		
Total Assets Liabilities		
—Accounts payable		
—Accrued compensation		
—Income taxes payable		
—Other		
Total Liabilities		
Shareholder Equity Downloaded from http://www.tidyforms.com		



STOCK PERFORMANCE

